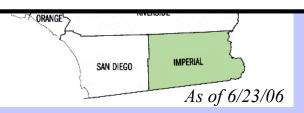



Coexistence of Conventional, Organic and GE Crops

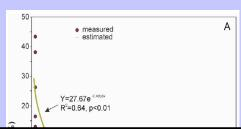
What is the problem and when did it start?






Pollen Drift of GE Corn

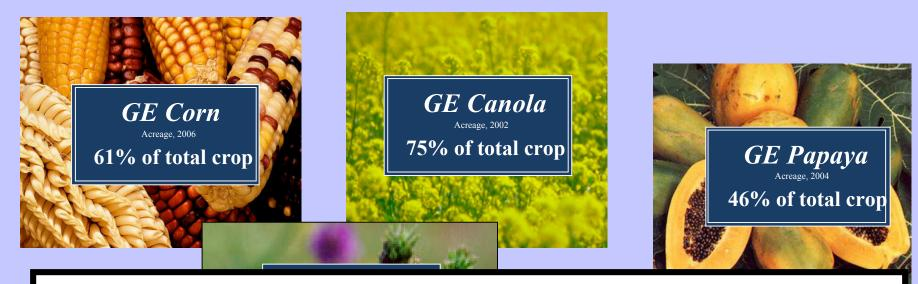




Coexistence is hampered by concerns about pollen (gene) flow and seed and crop mixing...





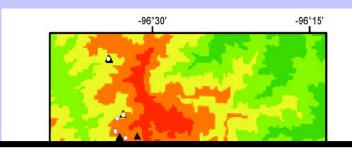


And most GE crops are large acreage and some are outcrossers

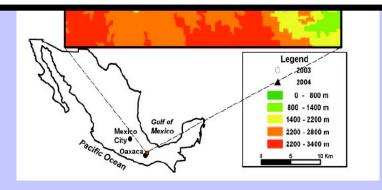




Map of fields in Oaxaca, Mexico, where seeds were collected from maize landraces in 2003 and 2004.



Coexistence Problems Were Raised by a Report of <u>Gene Flow</u> from U.S. GE Variety to Mexican Landraces of Corn



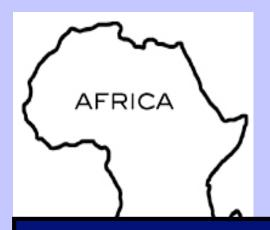




Coexistence Issues Were Raised by
Co-mingling of Corn-based Products
with GE Corn Variety (Starlink)
Approved for Animal but Not Human
Consumption



Zimbabwe and Zambia stand united on GA



THE HERALD (Harare) Wisdom Mdzungairi October 11, 2005

International scientists, including those from the United States, have praised Zimbabwe and Zambia for rejecting genetically-modified food

Fears of Starlink didn't stop in the U.S. – it affected food aid exports to Africa when countries refused corn co-mingled with GE corn

reliable information and guidance available to the groups."



Biotech instills fear and loathing in California rice belt

Growers concerned that U.S. will lose Japanese rice market

By PAUL ELIAS

neered rice anywhere and in any quantity. Biotech-averse and elsewhere simply won't buy it, he says, even if the crops are approved for U.S. con-

Rice exports are worth \$200 consumers in Japan, Europe million annually to California, which is second only to Arkansas in rice production. Nearly all Japanese imports come from

"It's pretty much economic suicide to let genetic engineered rice fornia and pose a contamination threat."

SunWest has called for legislation banning genetically engineered rice in California.

So-called "golden rice" was

Recently Issue Moved Close to Home: California, #2 producer of rice, wants to keep E.U. and Japan, industry's largest importer, happy - but gene from unapproved GE variety was found in U.S. rice supplies

ing similar threats because genetically engineered rice continues to turn up on grocery shelves in Europe.

"If that happens, the California industry will evaporate." said Massa as he drove the har-80 miles north of Sacramento.

He has spent the past three vears publicly protesting the

Still, Bayer's blunder has been costly.

Rice futures plummeted by \$150 million immediately after the contamination announcement and biotech-hating European retailers pulled vester around his farm about U.S. rice from their shelves. Growers in Arkansas, California, Louisiana, Mississippi, Missouri and Texas filed lawgrowth of genetically engi- suits against Bayer for hurting

thoroughly rejected by the market.

Japanese and European consumers have a long-standing aversion to biotechnology products and any changes to their food supply, a fear that harkens back to government mishandling of mad cow disease. Those consumers fear that not enough is known about genetic engineering to guarantee that food

Many rice farmers see it as the last step before the country closes its borders to all U.S. rice. "There are political forces in Japan that would very much like to see California rice no longer shipped there," said John Hasbrook of SunWest Foods Inc., California's largest rice miller. "It's pretty much economic suicide to let genetic engineered rice creep into Calithe benefits of biotechnology.

"I am not against research with genetically modified materials," said Frank Rehermann, a farmer and chairman of the California Rice Commission. "There will come a day when people will be less apprehensive. But we do have to grow what the market wants and Japan is really particular about this issue."





Is anyone talking about coexistence strategies?

Who? Where?



A PLAN FOR CO-EXISTENCE

A PLAN FOR CO-EXISTENCE

Know your buyers

GMO growers, know the market requirements for

the GMO crop(s) being gra are accepted by all buyer crops to meet buyer expe buyer's sampling and test market-driven GMO reje the crops grown. Know t

Non-GMO growers, kno tions under which non-Gl Know your buyer's samp Know the market-driven

(tolerances) for the crops

for GMO crops, if crops

Communicate with buyer

and Extension agents con



This research was condu University of Minnesota.

Over the past 22 years, James A. Ridd been an organic farmer, impector, edu policy analyst, author, and commoner It founding chair of the Independent Org Impectors Association, (IOIA), and coof the IFOAMSTOIA International Orga Inspection Manual. He has trained in organic trapectors worldwide. Jim serthe Minnesota Department of Agricultus Organic Advisory Teak Force, and curn serves on the National Organic Stands

buyers and organic certifying agents (or non-GMO certification body) concerning GMO contamination

Best Management Practices for Producers of GMO and non-GMO Crops

In Minnesota, a Professor and member of National Organic Standards Board, and a CE Specialist created a document advising GMO, non-GMO and organic growers about practices and precautions to which they should adhere in today's marketplace

genetically lture are practiced d processing are on may result from est and handling

nola, soybeans, onsibility to genetic drift and organic, identity

also need to n. This publicaers need to know in ontamination

Rotate between nt varieties. Rotate hat GMO crops do r, presenting

uting, verify that tain statements the non-GMO d. Have seeds ents". Retain and letters from se genetically ucbiotech.org z. Dormal Plus is



Create an

A PLAN FOR CO-EXISTENCE

Know the regulations

Be informed concerning regulations pertinent to GMO crops. For example, farmers who plant Bt corn are required to plant at least 20% of their corn acreage to non-Bt com to in order to delay resistance among target pests. Larger refuges are needed when farmers grow both Bt corn and Bt cotton.

Know your farm

Know your fields and determine which have the lowest risk of creating GMO contamination of neighboring crops, or susceptibility to GMO contamination from neighboring crops. Select isolated fields for planting wind and/or insect pollinated crops such as corn and canola. Know the prevailing wind direction. Establish physical buffers. such as windbreaks and hedgerows, to contain/ prevent contamination from GMO pollen drift.

Know your neighbors

Establish good lines of communication with neighbors, especially those whose fields directly adjoin fields where GMO or non-GMO crops are to be planted.

GMO growers, notify neighbors that you are planting GMO crops. Let them know which crops are being planted and the steps you are taking to minimize GMO pollen drift.

Non-GMO growers, let your neighbors know where your organic and/or designated non-GMO fields are located. Get to know the farmers who farm adjoining fields, even if they rent the land. Post "Organic Farm" signs along field margins, where needed

Know neighboring crops

Gather information from neighbors, seed dealers, Extension educators, and input suppliers on the types of crops being grown in the vicinity.

GMO growers, know which neighbors grow organic, IP, and other non-GMO crops. If your neighbor is growing non-GMO corn and you are growing Bt corn, plant your required non-GMO refuge acres next to your neighbors' non-GMO fields. If possible, adjust your planting dates so that your GMO crops do not pollinate at the same time as neighboring non-GMO crops. Be willing to provide your cropping information to neighbors so they can make appropriate adjustments.

Non-GMO growers, know which GMO-related plantings are in the area. If neighbors are growing Bt crops, ask them to plant their "20% non-Bt refuges" in areas that adjoin non-GMO fields to provide some buffer protection. If possible, delay your planting dates so that your non-GMO crops do not pollinate at the same time.



Know your equipment

Know how your equipment is used, calibrated, and cleaned. This includes rented and borrowed equipment and equipment used by custom operators. Know how to clean all pieces of equipment. including planters, combines, wagons, trucks, etc. If the equipment is used for planting, harvesting, or handling any non-GMO crops, make sure to thoroughly clean equipment prior to use. Don't let your equipment contaminate your own or someone else's non-GMO crop. Keep records to document your equipment cleaning activities.

Know your transport

GMO growers, carefully inspect and clean trucks and trailers after your crops have been unloaded. This includes tarps and trailer covers. Keep records to document the cleaning of transport units. By keeping records to document that you clean storage and transport units when you are finished using them, you can verify that your GMO crops did not contaminate someone else's non-GMO crops.

Non-GMO growers carefully inspect and clean trucks and trailers prior to loading with non-GMO grain. Make sure that transport units, including overseas shipping containers, are free of grain, dust, and other foreign material. Keep records to document cleaning activities, including clean transportation affidavits and bills of lading.

Know your crop storage

Carefully inspect and clean storage units prior to use. Make sure that storage units are well segregated and that GMO and non-GMO crops are not stored in the same vicinity. Dust and grain from GMO crops can contaminate non-GMO crops. Thoroughly clean

augers, bins, grain dryers, rotary screen cleaners, etc., if they are to be used for both GMO and non-GMO crops. Have proper cleaning equipment, such as air compressors or vacuums, on hand. Document cleaning activities.

Know your harvest

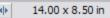
Non-GMO growers, submit crop samples prior to harvest for GMO testing. If contamination is likely, collect samples along a grid pattern, going from areas with the highest risk to areas with low risk. Maintain and submit the samples separately in case part, but not all, of the field is contaminated. Make sure samples are tested for all applicable GMO events. Retain duplicate crop samples and copies of test results

Know your records

GMO growers keep records of all fields where GMO crops are planted. Maintain field maps or GPS/GIS systems to record GMO and non-GMO crop locations. Document harvest and handling activities. Document your efforts to minimize GMO contamination. With good records, you will have a better chance of identifying causes of problems and determining liability. Valid records of BMPs can help protect you from being held liable, should contamination occur.

Non-GMO growers, you must document efforts to minimize GMO contamination. With good records, you will have a better chance of limiting losses, identifying causes of problems, and determining liability. Valid records of crop yields, test results, cleaning activities, storage, transport, and sales may help establish claims for losses, should contamination occur





=











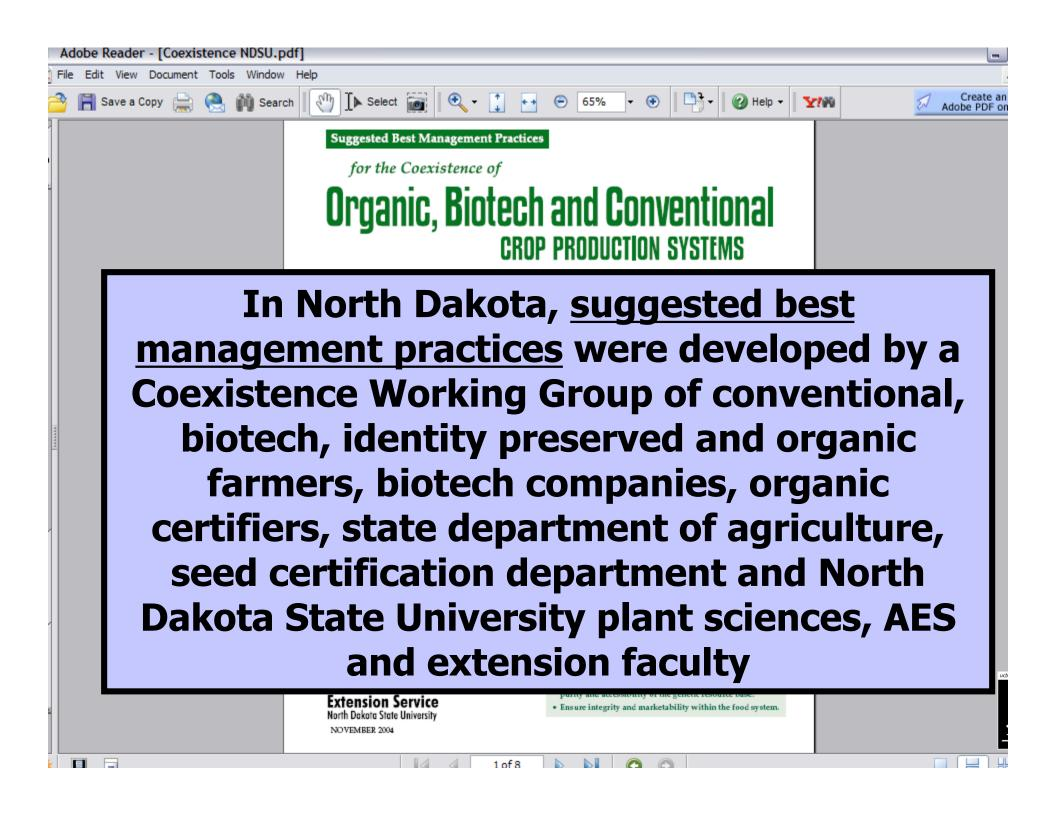


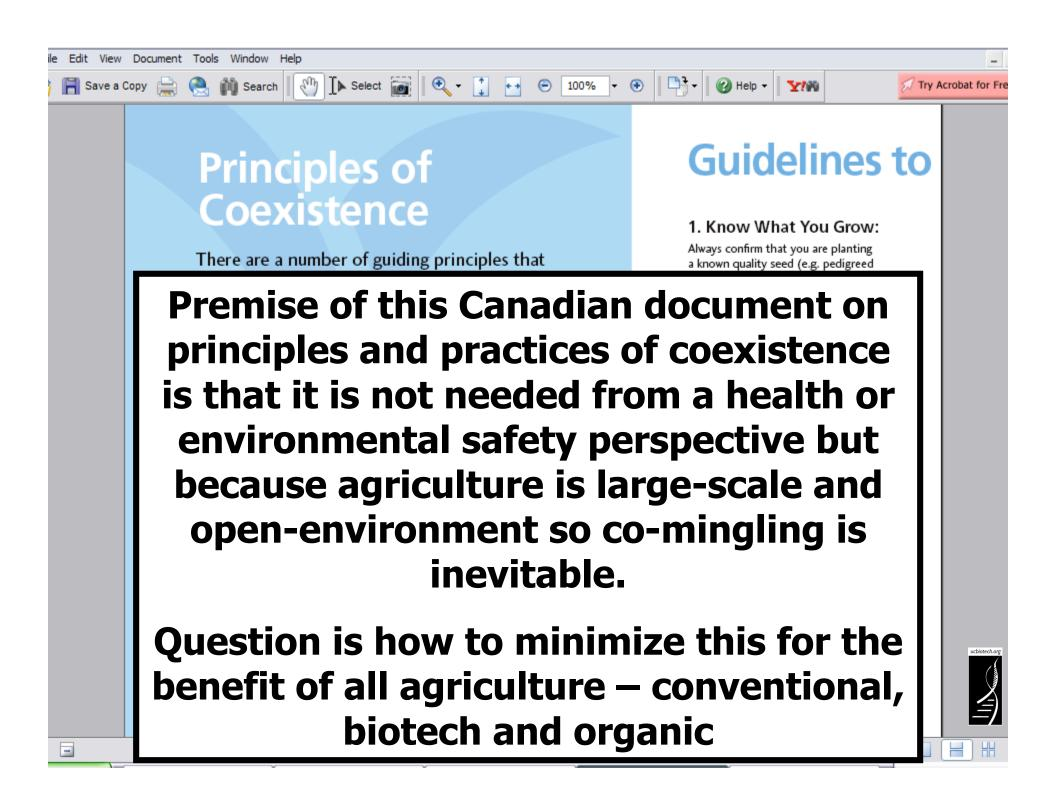













Genetically Modified Corn Acreage for Selected Countries

AT			
A STANSALAN	Manager 1	741	THE
	No.	1	1
			The state of the s

	A	ACRES	
COUNTRY	2005	2006	
Germany	988	2,346	
Portugal	1,850	3,090	
Czech Rep	o. 370	3,186	
France	1,215	12,350	
Spain	131,460	148,200	
U.S.*	42,500,000	48,400,000	

^{*} Figures for years begin Sept. 1





E.U. studies on coexistence started May 2000 with mandate to Joint Research Centre. Six studies were done at different institutes on: risks of gene flow, adjustments to farming practices, segregation methods, financial losses due to gene flow, monitoring and detection













?

?

2

What
Are
Some
Issues
Raised
and by
Whom?

?

?

7



PEACEFUL COEXISTENCE

Among Growers of: Genetically Engineered,
Conventional,
and Organic Crops



March 1-2, 2006 Boulder Colorado

and The Pew Initiative on Food and Biotechnology

MARCH 1-2, 2006 • BOULDER, COLORAD







- One issue is with conventional farmers concerned with export markets
- Another is with organic farmers worried about not meeting contract agreements for GE free
- Both issues lead to worry about liability who is responsible for contamination?
- Potential liability could result in property damages and nuisance, trespass and negligence claims

Who's responsible to ensure coexistence?

- Is it comparable to the "fence in" and "fence out" situation with cattle?
- In Eastern U.S. cattle owner is responsible for fencing in their cattle
- In Western U.S. if don't want cattle on your property it is your responsibility to fence them out
- Issue is: must GM growers "fence in" their crops or conventional and organic growers "fence out" GM crops?

U.S. market has accepted major GE crops; burden for these appears to be on organic and conventional farmers to "fence out" GE at least where GE varieties are ubiquitous

In Germany situation is different; legal burden is on GE growers to "fence in" crops

In some parts of E.U., regional bans on GE crops mean no "fencing" is needed

U.S. regulatory landscape for ag biotech products uses a "layer cake" model: layers of international, federal and state (and in CA county) laws

While some federal laws apply, many states deal directly with international treaties and legal ramifications of other countries

Can CE work toward consensus building – providing a forum for building consensus among parties – working at the local level?

How can states (or counties?) foster coexistence, reduce grower liabilties?

- Form "grower districts" by creating GE-free zones or pharma-free zones (already used for canola/rapeseed separation)
- Missouri passed statute on establishing voluntary grower districts for pharma crops.
 Can organic districts also be created?
- Are there preemption issues? Do states or counties have latitude to legislate these issues? Generally states take actions for health and safety reasons, not economic ones


Communicate to avoid pesticide drift, winemaker says

By MATEUSZ PERKOWSKI

Freelance Writer

Fifteen years ago, David Adelsheim received some bad news. His vineyard manager had noticed that a section of his vineyard, located near Newberg, Ore., was producing vines with badly distorted leaves.

"Instead of being a full leaf shape, they might have been only half-aleaf shape, or they were smaller and fanned together," said Adelsheim. All the symptoms pointed to one thing: the plants had been damaged by an herbicide



Communication is the key...and it didn't just start with GE crops!

Roughly five acres were affected by the drift, which was about a third of Adelsheim Vineyards at the time. The first several rows were the most badly damaged, but even grapevines 30 rows down were showing some deformation. Because the neighbor had sprayed in mid-spring – after the grape bud break but prior to bloom – much of the year's crop had been aborted, and the remaining vines were too damaged to ripen any grapes.

In the decade and a half since then, Adelsheim Vineyards has managed to overcome the injury caused by the incident – the company has expanded to 180 acres, and the five acres ravaged by the herbicide have largely recovered. Nonetheless, Adelsheim said the effects of the



MATEUSZ PERKOWSKI/For the Capital Press

David Adelseheim examines some grapes at his vineyards near Newberg, Ore. Fifteen years ago, herbicide drift damaged several acres of his grapevines, and Adelsheim said the affected plants have never fully recovered.



ANR CORE ISSUES GRANT: Coexistence of Diverse Production Systems in California Agriculture: Development of Science-based Educational Materials and Outreach Programs.

<u>Objective 1</u>. Development of public educational materials on specific concerns with regard to the use of genetic engineering in California agriculture.

- Development of an updated set of non-technical, peer-reviewed fact sheets.
- Introduction to Genetic Modification Peggy Lemaux (UCB) http://anrcatalog.ucdavis.edu/pdf/8178.pdf
- 2. Plant Genetic Engineering and Regulation in the United States Alan McHughen (UCR)

To communicate you need information ...check the ANR FACT sheets on coexistence and other topics related to GE crops

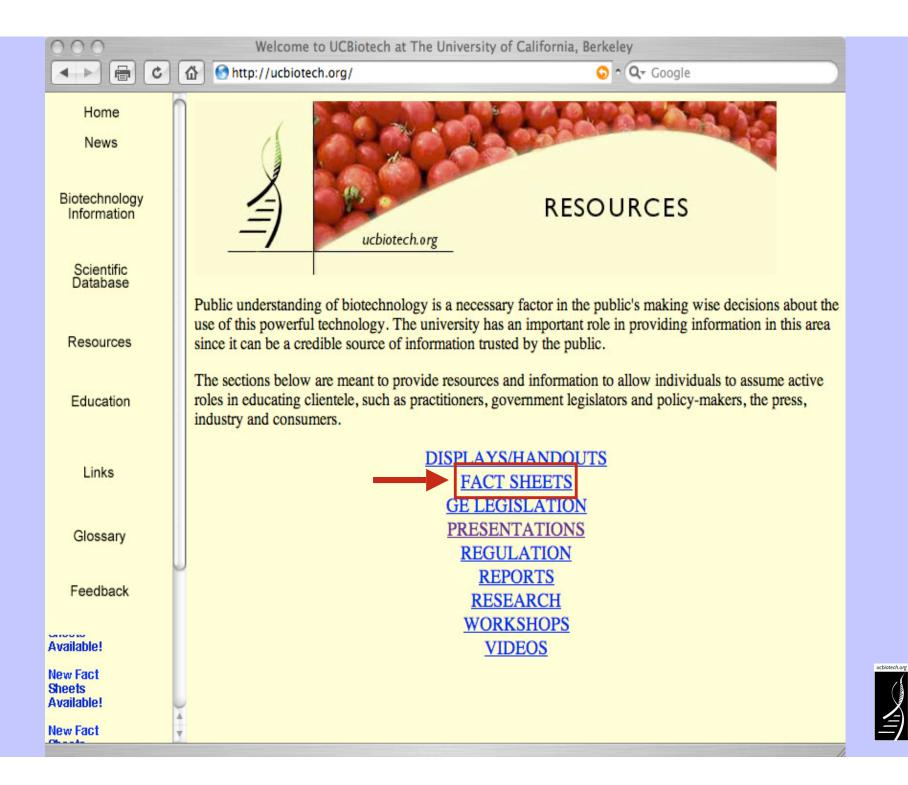
- 6. *Genetic Engineering and Animal Agriculture* Alison Van Eenennaam (UCD) http://anrcatalog.ucdavis.edu/pdf/8184.pdf
- 7. **Genetic Engineering and Fish** Alison Van Eenennaam (UCD) http://anrcatalog.ucdavis.edu/pdf/8185.pdf
- 8. **Plant Genetic Engineering and Intellectual Property Pro**tection Brian Wright (UCB) http://anrcatalog.ucdavis.edu/pdf/8186.pdf
- Some Food and Environmental Safety Issues with GE Products: A Scientific Perspective Peggy Lemaux (UCB) http://anrcatalog.ucdavis.edu/pdf/8187.pdf

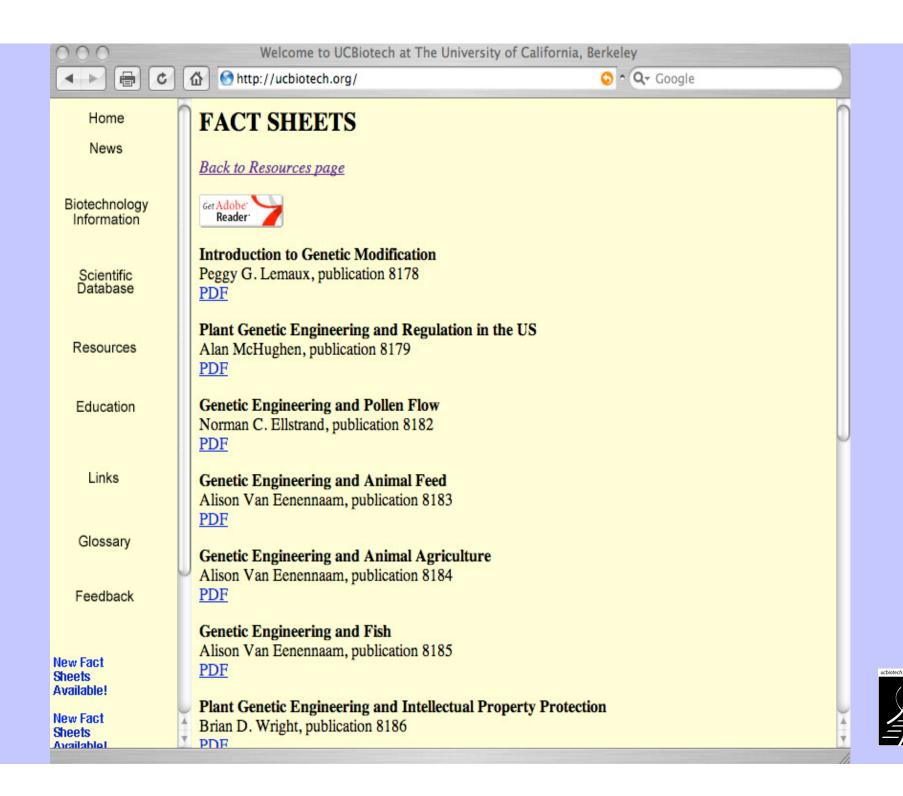
Still in progress

- 10. **Genetic engineering and IPM** Rick Roush (UCD) http://anrcatalog.ucdavis.edu/pdf/8181.pdf
 - **Development of a 30-minute coexistence educational video** Alison Van Eenennaam and Peggy Lemaux and ANR communication services











UNIVERSITY OF CALIFORNIA

Division of Agriculture and Natural Resources http://anrcatalog.ucdavis.edu

Methods to Enable the Coexistence of Diverse Corn Production Systems

KENT BRITTAN, University of California Cooperative Extension Farm Advisor, Yolo County

Corn (Zea mays) is produced throughout California as fresh sweet corn, silage corn, and grain. In 2005, California produced 25,000 acres (10,100 ha) of sweet corn, 440,000 acres (178,000 ha) of silage corn, and 100,000 acres (40,500 ha) of grain. The worth of each was \$109 million, \$300 million, and \$52 million, respectively, for an annual total state value of \$500 million (NASS 2006). People consume approximately 18% of the total corn produced in California, with the rest being eaten by animals, mainly dairy cows. California is a net importer of corn, with much of this additional grain coming from the midwestern states to feed animals in large poultry houses, cattle feedlots, and to be used in flour mills.

Does cross-pollination occur in corn?

Unlike all other major grain crops such as wheat, rice, and barley, the corn plant has separate male and female flowering parts. The tassel and the ear are the male and female flowering structures, respectively. During the flowering stage, pollen shed and silking are necessary aspects of generating the next generation of seeds. Because of the separation of the male and female parts, cross-pollination of corn plants occurs with high frequencies. Under field conditions, 97% or more of the kernels produced by each plant are pollinated by other plants.

Cross-pollination is achieved by wind and gravity dispersal of the shedding pollen. Pollen is light and can be carried considerable distances by the wind. However, most of pollen settles within 20 to 50 feet (6 to 15 m) of the donor plant. Under favorable conditions, pollen is only viable for 18 to 24 hours, with viability diminishing rapidly from desiccation. Over a 7- to 21-day period, tassels at the top of the plant produce 2 to 5 million pollen grains from the anthers. This translates into 2,000 to 5,000 pollen grains shed for each silk that connects to a single ovule. Pollen shed from the top of the plant facilitates dispersal. Corn pollen (among the largest and heaviest of the angiosperms, the group of plants that produces flowers, fruit, and seed), is approximately 100 microns, compared to most other wind-pollinated plants that have pollen ranging from 17 to 58 microns (Stanley and Linskens 1974).

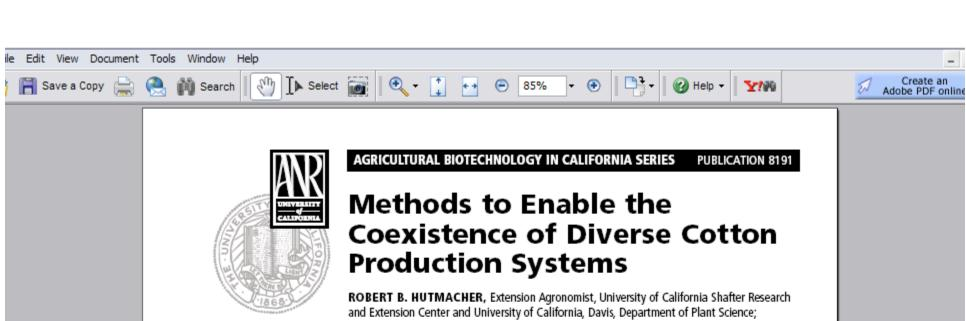
Pollen drift, which can result in the passage of genes from one corn variety to another, is not limited to genetically engineered (GE) traits and has become an important consideration in non-GE and organic corn production. Producers are concerned that pollen drift from GE hybrids to nearby non-GE varieties will contaminate their corn by cross-pollination. Farmers growing GE hybrids approved for export, as well as those growing non-GE varieties, want to avoid contamination of their crops by the GE corn that has not yet received approval for overseas markets (Nielsen 2003a). Labeling tolerances of major import markets for non-GE corn are: European Union, 0.9%; Japan, 5%; and Mexico, 5%. If the shipment exceeds these levels it must be labeled "May Contain" GE material.



How far does corn pollen travel?

Dispersal of corn pollen has been intensively studied. Some studies measured the distance the pollen traveled from its source as a function of the density of pollen while





UNIVERSITY OF CALIFORNIA

Division of Agriculture and Natural Resources http://anrcatalog.ucdavis.edu ROBERT B. HUTMACHER, Extension Agronomist, University of California Shafter Research and Extension Center and University of California, Davis, Department of Plant Science; RON N. VARGAS, County Director and Farm Advisor, University of California Cooperative Extension, Madera and Merced Counties; STEVEN D. WRIGHT, Farm Advisor, University of California Cooperative Extension, Tulare and Kings Counties

Upland cotton (Gossypium hirsutum) and Pima cotton (G. barbadense) are the two types of cotton produced commercially in California. In acreage as well as crop value, over the past 5 years cotton has typically ranked in the top three in agronomic field crops grown in California. During that period, plantings of upland cotton in California have ranged from about 400,000 to over 650,000 acres (160,000 to 260,000 ha), while Pima plantings have ranged from about 140,000 to over 250,000 acres (56,000 to 101,000 ha).

Does cross-pollination occur in cotton?

Both upland and Pima cotton are variously referred to as "largely self-pollinated" or "partially cross-pollinated." These descriptions acknowledge that these types of cotton are mostly self-pollinated but some cross-pollination can occur, albeit at relatively low incidence rates, through activity of pollinating insects or by wind dispersion. The pollen of both wild and cultivated Gossypium species is large in size and among the heaviest among angiosperms, the group of plants that produces flowers, fruit, and seeds. Individual flowers of Pima and upland types are open only for part of a single day, typically opening in the morning, changing color, and withering late in the same day. The pollen of cultivated Gossypium species has been described as being sticky and having pronounced spines, with a marked tendency for groups of pollen grains to clump together. In combination with the location of pollen-bearing organs, or anthers, within the flowers, these pollen characteristics greatly reduce the opportunity for cotton pollen to be easily windborne. The duration of pollen viability has also been found to be affected by environmental conditions as well as some characteristics of pollinator species (Richards et al. 2005). In that study, most cotton pollen carried on mouthparts of moths was nonviable within 8 hours after removal from flowers as









1 of 6

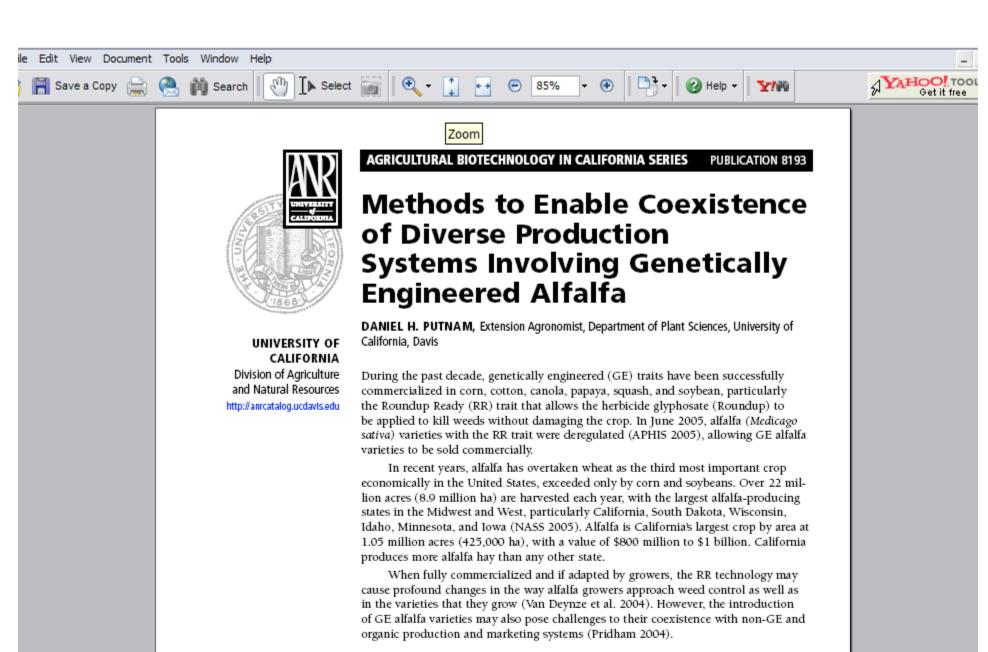












What are the sensitivities of alfalfa markets and consumers?

Crops with GE traits such as the RR trait or resistance to insects using Bacillus thuringiensis (Bt) have been used in animal feeding systems for more than a decade, and a number of studies have shown that DNA or proteins from GE crops have not been detected in milk, meat, eggs, or other products from animals that consume these

crops (FASS 2005). Covernment agencies, using the concept of "substantial equiva









1 of 9

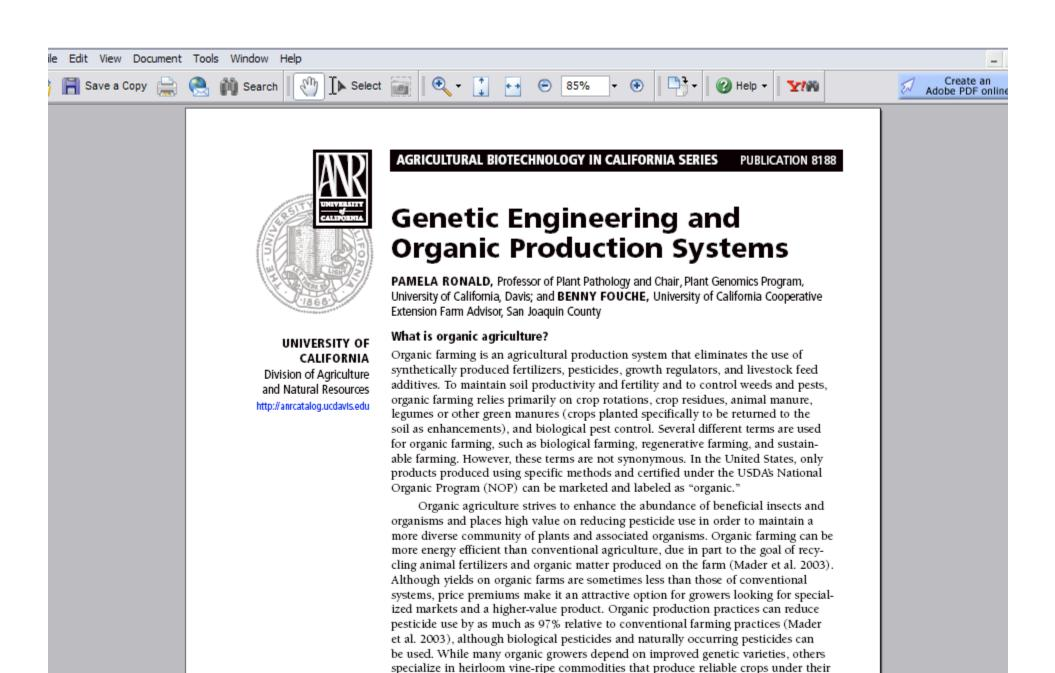












markets (California Organic Program 2005).

unique conditions. The demand for organically produced fruits, nuts, and vegetables is increasing. In 2004, California gross sales of organically produced crops generated about \$752 million, or approximately 2% of California's \$31.8 billion agricultural

Iniversity of California ANR on UCTV_{Special} Project search

Main Menu

Information

•Sales Information-Genetic Engineering in California Agriculture ANR Programs UCTV Program Types & Time

Sales Information-Genetic Engineering in California Agriculture



New UC Peer-Reviewed Educational Video on Coexistence

A 3 gene why

to be released 2007

the science-based concerns pertaining to the use of genetic engineering.

If you want to view the movie

mms://STREAM.ucanr.org/Windows Media/UCTV_04_06.asf

hind and ome